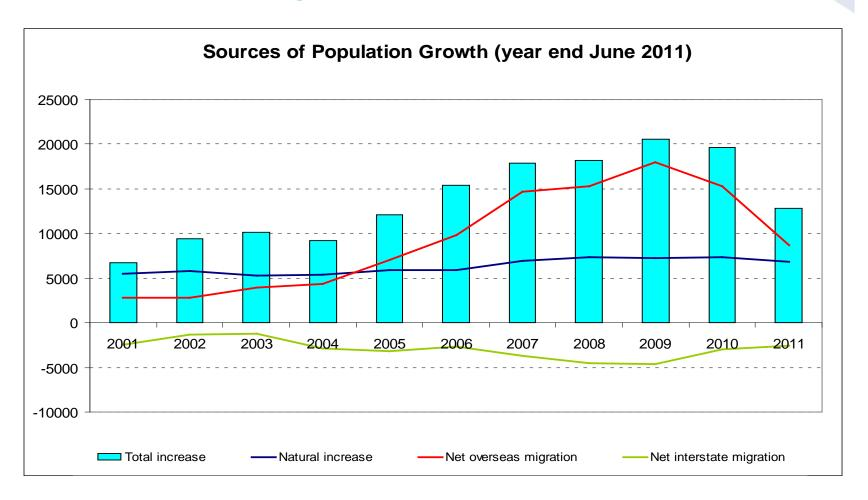
POPULATION AND MIGRATION POLICY BRANCH

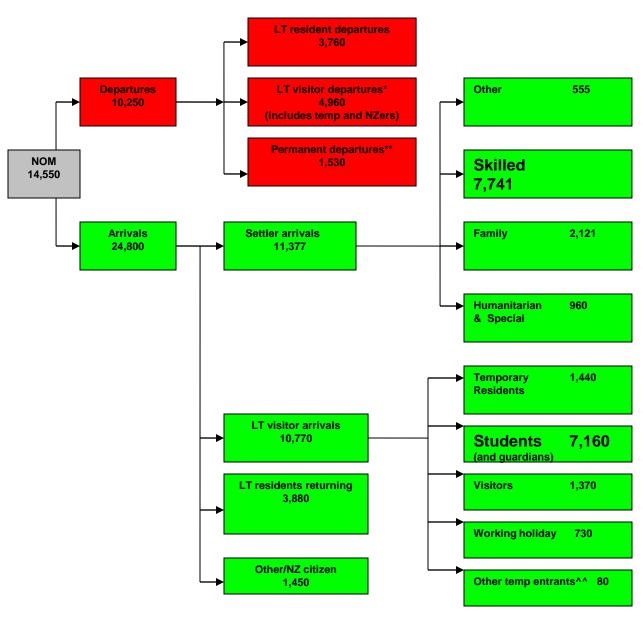




Population Growth

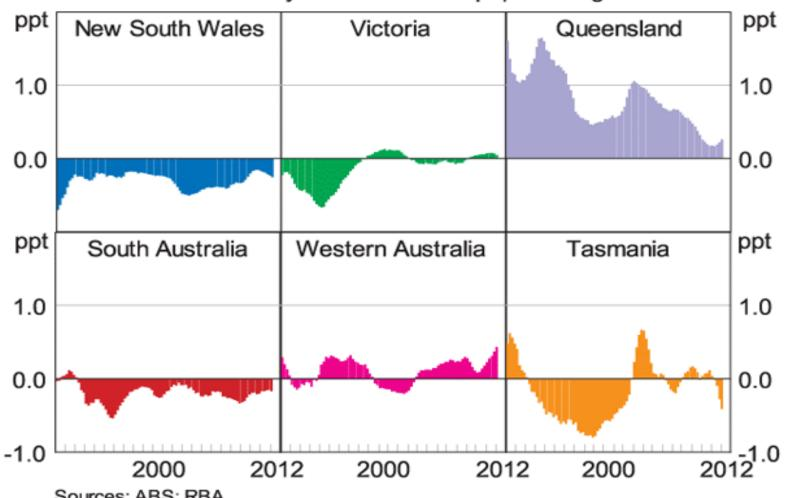


NOM Flowchart



Net Interstate Migration

Contribution to year-ended state population growth



Sources: ABS; RBA

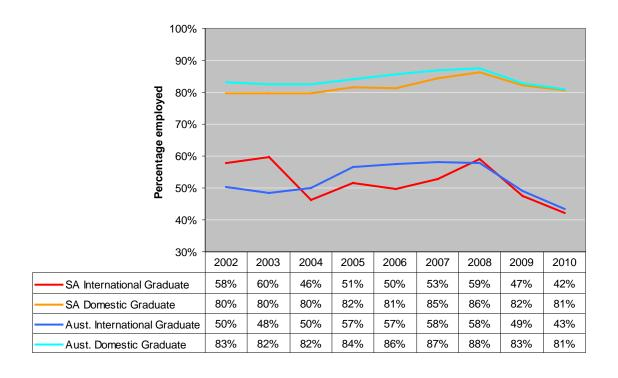
Number of Primary 457 Visa Applications Granted in 2011-12 to 30 April 2012.

The number of primary applicants granted 457 visas in Australia in the current financial year (to April) was 56,010.

The uptake by South Australian based organisations of the 457 visas in the same period was only 1,480 (2.6% of the national total).

Sector	ACT	NSW	NT	QLD	SA	TAS	VIC	WA	Unspec.	Total
Australian	40	60	0	30	10	10	30	20	0	200
Government										
State/Territory	150	1,180	180	700	300	80	890	720	10	4,200
Govt.										
Local Government	0	10	0	20	0	0	30	40	0	110
Non-Government	770	17,230	620	8,550	1,170	150	10,330	12,470	220	51,500
Total	960	18,480	800	9,300	1,480	240	11,280	13,250	230	56,010
State/Terr. Govt.	15.6	6.4	22.4	7.5	20.3	33.3	7.9	5.4	N/A	7.5
% of Total										

Students employed full-time approximately six months post graduation



The State's participates in the national skilled migration program to attract skilled migrants through:

 Participating in State Specific Regional Migration Initiatives

2. Promotion of SA internationally as a destination of choice for skilled migrants

Only DIAC (Dept of Immigration and Citizenship) can grant visas



Immigration SA

- Regional Certify Body for the Employer Sponsored Regional Sponsored Migration Scheme (RSMS) Direct Entry – permanent Advice
- General Skilled Migration (GSM) provisional and permanent Nomination
- Business Skills Migration (BSM) provisional and permanent Nomination



Source countries

Top three Source Countries across state specific programs.

India
United Kingdom
China



Attraction and Retention of Migrants

Attraction and Promotion

- 1. Strategic Vision
- 2. Marketing Unique Features of the Area
- 3. Information!

Retention


- 1. Importance of Settlement Experience
- 2. Accessibility and Availability of Services

Migration Policy – Recent Developments

- 1. Introduction of SkillSelect
- 2. Business Innovation and Investment Program
- 3. ENS/RSMS changes
- 4. Labour Agreements
- 5. State and Territory Migration Plans
- 6. Immigration SA's role in Employer-Sponsored Migration
- 7. IMAs
- 8. Humanitarian and Refugees
- 9. 457s

Benefits of SkillSelect

Respond quickly to changing economic needs





PMP Branch: strategic priorities

- 1. Focus on Strategic Priorities
- 2. Regional Migration Status for South Australia
- 3. State Settlement Framework
- 4. State and Territory Migration Plan
- 5. Monitoring, Evaluation and Support for State's Migration Programs



Questions?